

# **UBAM - DYNAMIC EURO BOND**

### Monthly Institutional Factsheet | 28.03.2024

Marketing communication for Professional Investors in Switzerland or Professional Investors as defined by the relevant laws, Fund classification under the Sustainable Financial Disclosure Regulation (SFDR): Article 8

### PERFORMANCE & KEY METRICS

PERFORMANCE					
	Fund <sup>1</sup>	Index <sup>2</sup>			
March 2024	0.45%	0.30%			
YTD	1.68%	0.99%			
1Y	5.42%	3.71%			
3Y	4.78%	3.89%			
5Y	4.28%	2.97%			
10Y	4.57%	1.86%			
Since inception*	17.29%	11.01%			
2023	4.49%	3.28%			
2022	-1.27%	-0.03%			
2021	-0.11%	-0.49%			

\*Inception date : 31.12.2007

The fund is actively managed. Past performance is not a guide to current or future results. See the disclaimer at the end of this document.



ISIN: LU0132662635 (IC - Share EUR)

\* rebased at 100 Source: UBP; data as at 28.03.2024

NAV : 270.23 EUR

### • 1 YEAR-ROLLING VOLATILITY



Source: UBP; data as at 28.03.2024

### **KEY METRICS**

	Fund
Yield in %	4.6
Spread over EUR cash in bp	65
Modified duration, in years	0.0
Average life, core portfolio, in months	21
Credit spread duration	1.7
Average rating	Α

	Fund
Size, in M EUR	248.1
Volatility (260 days), in %	0.4
Number of holdings (bond portfolio)	97
Top 10 holdings (bond portfolio), %	22.3
Average coupon, in %	3.2

Source: Bloomberg, UBP; data as at 28.03.2024

### PORTFOLIO BREAKDOWN

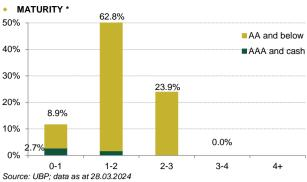
### INSTRUMENT

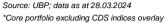
	Weight	Weighted Modified Duration
Cash	0.6%	0.00
Floating rate notes, in %	55.5%	0.10
Fixed, in %	40.4%	-0.14
Single name CDS, in %	3.5%	0.00
CDS indices, in %	0.0%	0.00
Total	100%	-0.04

<sup>&</sup>lt;sup>1</sup> Based on IC-Share class (LU0132662635, UBMSSTI LX), net of fees

<sup>&</sup>lt;sup>2</sup> The index is the Ester, provided for information purposes only. The euro unsecured overnight borrowing cost from euro area banks transitioned from Eonia to Ester as of 1st January 2022. Eonia methodology was modified to become Ester. Prior to 01.01.2016 the index was Citigroup EUR 3-month Eurodeposit in EUR Index.

The investment objective does not aim to replicate the index.



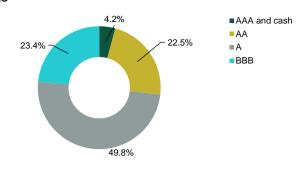




• SECTOR		
	Weight	Weighted Credit Spread Duration
Cash	0.6%	0.0
Banks	63.0%	1.1
Industrials	10.3%	0.2
Autos	3.5%	0.0
Consumer	10.7%	0.2
Agencies	0.0%	0.0
Sovereign	0.0%	0.0
Utilities	8.3%	0.1
TMT	3.6%	0.0
Insurance	0.0%	0.0
CDS indices	0.0%	0.0
Others	0.0%	0.0
Total	100%	1.7

### Source: UBP; data as at 28.03.2024

### RATING



### COUNTRY

	Weight	Weighted Credit Spread Duration
Cash	0.6%	0.0
United States	23.0%	0.4
United Kingdom	13.9%	0.2
France	11.3%	0.2
Netherlands	7.8%	0.2
Canada	7.4%	0.1
Germany	4.5%	0.1
Italy	4.4%	0.1
Spain	4.4%	0.1
Switzerland	4.4%	0.1
Sweden	4.2%	0.1
Others	14.1%	0.2
Total	100%	1.7

### **TOP 10 ISSUERS**

Name	Sector	Weight	Weighted Credit Spread Duration
Lloyds Banking Group	Banks	2.9%	0.04
Intesa Sanpaolo	Banks	2.9%	0.04
Bank of America	Banks	2.8%	0.04
Credit Mutuel	Banks	2.7%	0.04
HSBC	Banks	2.6%	0.04
Natwest group	Banks	2.5%	0.04
Barclays	Banks	2.4%	0.03
Bank of Novia Scotia	Banks	2.4%	0.04
UBS Group	Banks	2.4%	0.03
Morgan Stanley	Banks	2.4%	0.06
Total		26.0%	

### Source: UBP; data as at 28.03.2024

### PERFORMANCE ATTRIBUTION\*

Period	Excess return before fees	Core Portfolio	Overlay	Others
MTD	16	14	2	0
YTD	73	55	18	0

Source: UBP; data as at 28.03.2024, excess return over Index

\*in bps

Past performance is not a quide to current or future results. See the disclaimer at the end of this document.

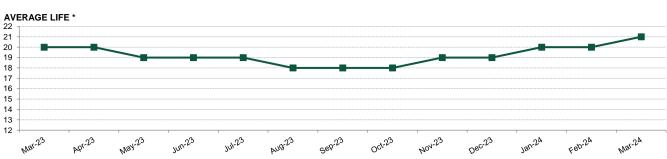
### HISTORICAL ANALYSIS

## PORTFOLIO DATA

	Mar-24	Feb-24	Jan-24	Dec-23	Nov-23	Oct-23	Sep-23
Yield of the portfolio, in %	4.6	4.7	4.7	4.6	4.6	4.7	4.6
Yield of EUR overnight cash, in %	3.9	3.9	3.9	3.9	3.9	3.9	3.9
Modified duration, in years	0.0	-0.2	0.1	0.2	0.4	0.3	0.3
Average rating	А	Α	Α	Α	Α	Α	Α
Top 10 Holdings, in %	22.3	21.9	23.2	24.1	23.3	21.2	21.9
Number of holdings	97	97	95	95	99	110	125

### MATURITY

Maturity bucket	Mar-24	Feb-24	Jan-24	Dec-23	Nov-23	Oct-23	Sep-23
0-1	11.6%	7.8%	11.0%	12.1%	13.7%	18.7%	20.7%
1-2	64.5%	66.3%	64.8%	67.1%	65.9%	64.6%	63.8%
2-3	23.9%	26.0%	24.2%	20.8%	20.2%	15.3%	14.5%
3-4	0.0%	0.0%	0.0%	0.0%	0.0%	1.4%	0.9%
4+	0.0%	0.0%	0.0%	0.0%	0.1%	0.0%	0.0%



Source: UBP; data as at 28.03.2024

### **ESG SECTION**

	Fund	
ESG Quality Score	7.6	
Environmental	7.5	
Social	4.7	
Governance	5.9	
ESG Rating	AA	

Source: @2024 MSCI ESG Research LLC - Reproduced by permission; data as at 28.03.2024 ESG Quality Score /10

	Fund
Weight Average Carbon Intensity*	59.9
Weighted Average Carbon Intensity Coverage	100.0%
Weight Average GHG Intensity**	0.0
Weighted Average GHG Intensity Coverage	0.0%

Source: @2024 MSCI ESG Research LLC - Reproduced by permission; data as at 28.03.2024

\*(tons CO2e/\$M Sales) - Corporate issuers

\*\*(tons CO2e/\$M GDP) - Sovereign issuers

Source: @2024 MSCI ESG Research LLC - Reproduced by permission; data as at 28.03.2024

Although UBP SA's information providers, including without limitation, MSCI ESG Research LLC and its affiliates (the "ESG Parties"), obtain information from sources they consider reliable, none of the ESG Parties warrants or guarantees the originality, accuracy and/or completeness of any data herein. None of the ESG Parties makes any express or implied warranties of any kind, and the ESG Parties hereby expressly disclaim all warranties of merchantability and fitness for a particular purpose, with respect to any data herein. None of the ESG Parties shall have any liability for any errors or omissions in connection with any data herein. Further, without limiting any of the foregoing, in no event shall any of the ESG Parties have any liability for any direct, indirect, special, punitive, consequential or any other damages (including lost profits) even if notified of the possibility of such damages.

### **APPENDIX**

### ESG Rating

The ESG Rating is derived from ESG Quality Score. The score is mapped to a seven-letter scale: best (AAA) to worst (CCC). The ESG Quality Score is mapped to a Letter Rating as follows: [8.6,10] -> AAA; [7.1, 8.6] -> AA; [5.7, 7.1] -> A; [4.3, 5.7] -> BBB; [2.9, 4.3] -> BB; [1.4, 2.9] -> B, [0; 1.4] -> CCC.

### **ESG Quality Score**

The ESG Quality Score represents either the ESG Ratings Final Industry-Adjusted Score or Government Adjusted ESG Score of the issuer. ESG Ratings indicate how well an issuer manages its most material ESG risks relative to sector peers. Government Ratings indicates overall environmental, social, and governance (ESG) performance of a region. While the three underlying scores (Environmental, Social, Governance) are absolute scores, the ESG Quality Score is relative to industry/regional peers and thus cannot be easily deducted from the three underyling scores

### **Environmental Score**

The ESG Environmental Score represents either the Intangible Value Assessment (IVA) Environmental Pillar Score or Government Rating Environmental Pillar Score of the issuer. The score indicates how well an issuer manages its environmental issues. Score ranges from 0-10. The Environmental Pillar Score represents the weighted average of all Key Issues that fall under the Environment Pillar.

### Social Score

The ESG Social Score represents either the Intangible Value Assessment (IVA) Social Pillar Score or Government Rating Social Pillar Score of the issuer. The score indicates how well an issuer manages its social issues. Score ranges from 0-10. The Social Pillar Score represents the weighted average of all Key Issues that fall under the Social Pillar.

### **Governance Score**

The ESG Governance Score represents either the Intangible Value Assessment (IVA) Governance Pillar Score or Government Rating Governance Pillar Score of the issuer. The score indicates how well an issuer manages its governance issues. Score ranges from 0-10. The Governance Pillar Score represents the weighted average of all Key Issues that fall under the

<sup>\*</sup> Core portfolio excludina CDS indices overlay, in months

#### GENERAL INFORMATION

Name UBAM - Dynamic Furo Bond Applicable Management AC FUR: 0.20% IC FUR: 0.12% UC EUR: 0.12% Legal form Sub-fund of UBAM, Luxembourg Domiciled SICAV, AT, CH, DE, ES, FI, FR, IE, IT, LU, NL, PT, SE, UK, SG, Registered Countries<sup>2</sup> Base Currency FUR ISIN AC FUR: LU0029761706 IC EUR: LU0132662635 UC EUR: LU0862297495 Currency Hedged Share Classes CHF, GBP, SEK, USD **Bloomberg Ticker** AC FUR: UBMSSTE LX IC FUR: UBMSSTLLX Cut-off time 13:00 (LU time) Investment Manager Union Bancaire Privée, UBP SA 31/12/2007\* BNP Paribas S.A. Luxembourg Branch Inception date Depositary Bank Minimum Investment None Administrator CACEIS Bank, Luxembourg Branch Daily Liquidity

#### DISCLAIMER

This is a marketing document and is intended for informational and/or marketing purposes only. It is intended to be used only by the person(s) to whom it was delivered. It may not be reproduced (in whole or in part) or delivered, given, sent or in any other way made accessible, to any other person without the prior written approval of Union Bancaire Privée, UBP SA or any entry of the UBP Group (UBP). This document reflects the opinion of UBP as of the date of issue. This document is for distribution, publication, or use who had not not be accessed on or relied on by persons who are not Relevant Persons. It is not intended or distribution, publication, or use would be unlawful, nor is it directed any person or entity at which it would be unlawful to direct such a document. In particular, this document has not been produced by UBP's financial analysis. Reasonable efforts have been made to ensure that course the content of this document is based on information and data obtained from reliable sources. However, UBP has not verified the information from third sources in this document and does not guarantee its accuracy or completeness. UBP makes no representations, provides no warranty and gives no undertaking, express or implied, regarding any of the information, projections or opinions contained herein, nor does a facept any liability whistosever for any errors, omissions or misstatements. The information contained herein is subject to change without prior notice. UBP gives no undertaking to update this document or to correct any inaccuracies in I which may be come apparent. This document may refer to the past performance data included in this document does not guarantee its accuracy or completeness. The information contained herein, nor doces and expenses charged on issuance and redemption of securities, nor any taxes that may be leviced. Oranges in exchanger aclass may cause increases or diversesses or interests. The information contained herein is solved to the past performance data included in this document doe

Pursuant to Regulation (EU) 2019/2088 of the European Parliament and of the Council of 27 November 2019 on sustainability-related disclosures in the financial services sector (the "Disclosures Regulation" or "SFDR"), funds are required to make cetain disclosures. Funds falling under the scope of Article 6 of the SFDR are those which have been deemed not to pursue an investment approach that explicitly promotes environmental or social characteristics or has sustainable investment as its objective. The investments underlying such financial products do not take into account the EU criteria for environmentally sustainable economic activities. Notwithstanding this classification, the Investment Managers may take account of certain sustainability risks as further described in the fund's prospectus. Funds falling under the scope of Articles 8 or 9 of the SFDR are those subject to sustainability risks within the meaning of the SFDR. The sustainability risks and principal adverse impacts (PAIs) as stipulated in the SFDR are described in the prospectus. In addition, unless otherwise specified, all funds apply the UBP Responsible Investment Policy, which is available on <a href="https://www.ubp.com/en/investment-expertise/responsible-investment.">https://www.ubp.com/en/investment-expertise/responsible-investment.</a>

UBP relies on information and data collected from third-party ESG data providers (the "ESG Parties"). Although UBP applies a proven process for selecting ESG Parties, this data may prove to be incorrect or incomplete. UBP's processes and proprietary ES G methodology may not necessarily appropriately capture ESG risks. Indeed, to date, data related to sustainability risks or PAs are either not available or not yet systematically and fully disclosed by issuers, may be incomplete and may follow various differing methodologies. Most of the information on ESG factors is based on historical data that may not reflect the true ESG performance or risks of the investments.

Although UBP's ESG Parties obtain information from sources they consider reliable, none of the ESG Parties warrants or guarantees the originality, accuracy and/or completeness of any data herein. None of the ESG Parties makes any express or implied warranties of any kind, and the ESG Parties hereby expressly disclaim all warranties of merchantability and intense for a paticular purpose, with respect to any data herein. None of the ESG Parties shall accept any liability for any errors or omissions in connection with any data herein. Further, without limiting any of the foregoing, in no event shall any of the ESG Parties accept any liability for any direct, indirect,

Any subscriptions not based on the funds' latest prospectuses, KIDs or KIIDs (as appropriate), annual or semi-annual reports or other relevant legal documents (the "Funds' Legal Documents") shall not be acceptable. The KIDis also available in the local language of each country where the share class is registered and available on UBP Website: <a href="https://www.ubp.com/en/funds.html">https://www.ubp.com/en/funds.html</a>. The Funds' Legal Documents may be obtained free of charge from Union Bancaire Privée, UBP SA, 96-98 rue du Rhône, P.O. Box 1320, 1211 Geneva 1, Switzerland (UBP), from UBP Asset Management (Europe) S.A., 287-289 route d'Arion, 1150 Luxembourg, Grand Duchy of Luxembourg, and from Union Bancaire Gestion Institutionnelle (France) SAS, 116 avenue des Champs-Elysées, 75008 Paris, France. The English version of the prospectus of the Fund as well as a summary of investor rights associated with an investment in the Fund are available on <a href="https://www.ubp.com">www.ubp.com</a>. The fund's management company may decide to terminate or cause to terminate the arrangements made for the marketing of its collective investment undertakings in accordance with Article 93a of Directive 2009/65/EC. The Swiss representative and paying agent of the foreign funds mentioned herein is UBP. The Funds' Legal Documents may be obtained free of charge from UBP, as indicated above.

### This content is being made available in the following countries:

Switzerland: UBP is authorised and regulated in Switzerland by the Swiss Financial Market Supervisory Authority (FINMA). The head office is Union Bancaire Privée, UBP SA, 96-98 rue du Rhône, P.O. Box 1320, 1211 Geneva 1, Switzerland. ubp@ubp.com | www.ubp.com

United Kingdom: UBP is authorised in the United Kingdom by the Prudential Regulation Authority (PRA) and is subject to regulation by the Financial Conduct Authority (FCA) and limited regulation by the PRA

France: Sales and distribution are carried out by Union Bancaire Gestion Institutionnelle (France) SAS, a management company licensed by the French Autorité des Marchés Financiers, - licence n° AMF GP98041; 116, av. des Champs Elysées I 75008 Paris, France T +33 1 75 77 80 80 Fax +33 1 44 50 16 19 www.ubpamfrance.com

Luxembourg: through UBP Asset Management (Europe) S.A., a Management Company authorised under Chapter 15 of the Law of 17 December 2010 relating to undertakings for collective investment (the "2010 Law") and an Alternative Investment Fund Manager authorised under the Law of 12 July 2013 (the "AIFM Law"), which manages undertakings for collective investmentsubject to Part I of the 2010 law and other types of funds which qualify as alternative investment funds. 267-289, route d'Arlon P.O. Box 79 1150 Luxembourg 1 + 3582 228 0071 F + 3582 228 0071 E + 3582 280 0071 E

Hong Kong: UBP Asset Management Asia Limited (CE No.: AOB278) is licensed with the Securities and Futures Commission to carry on Type 1 – Dealing in Securities, Type 4 – Advising on Securities and Type 9 – Asset Management regulated activities. The document is intended only for Institutional or Corporate Professional Investor and not for public distribution. The contents of this document have not been reviewed by the Securities and Futures Commission in Hong Kong, Investment involves risks. Past performance is not indicative of future performance. Including the product features and risk factors. The document is intended only for Institutional Professional Investor and not for public distribution. The contents of this document and any attachments/links contained in this document are contained in this document are contained in this famination and investment needs and is not designed as a substitute for professional advice. You should seek independent professional advice regarding the suitability of an investment. The contents of this document and any attachments/links contained in this document have only objectives, financial situation and investment needs and is not designed as a substitute for professional advice. You should seek independent professional advice to the formation only one are represented in good failth. UBP A Asset Management Asia Limited (UBP AM Asia) and all off its distillation and investment and any attachments/links contained in this document have on liability for any inversor or ornisions. Please note that the information may also have become outdated since its publication. UBP AM Asia makes no representation that such information is accurate, reliable or complete. In particular, any information sourced from third parties is not necessarily endorsed by UBP AM Asia, and UBP AM Asia has not checked the accuracy or completeness of such third-party information.

Singapore: This document is intended only for accredited investors and institutional investors as defined under the Securities and Futures Act (Cap. 289 of Singapore) ("SFA"). Persons other than accredited investors or institutional investors (as defined in the SFA) are not the intended recipients of this document and must not act upon or rely upon any of the information in this document. The financial products or services to which this material relates will only be made available to clients who are accredited investors or institutional investors under the SFA. This document has not be concerned as a prospectate as a prospectate us with the MAS. Accordingly, this document or material in connection with the offer or sale, or invitation for subscription for purchase, of this product may not be circulated or distributed, nor may the product be offered or sold, or be made the subject of an invitation for subscription or purchase, whether directly or indirectly, to persons in Singapore other than (i) to institutional investors under Section 274 or 304 of the Securities and Futures Act (Cap. 289) of Singapore ("SFA"), (ii) to relevant persons pursuant to Section 275(1) or 305(1) or any person pursuant to, and in accordance with the conditions of, any other applicable provision of the SFA. This advertisement has not been reviewed by the Monetary Authority of Singapore ("Singapore").

<sup>1</sup> Main share classes mentioned. Other share classes are available. I: Institutional share class. U: RDR compliant share class. C: Capitalisation share class.

<sup>&</sup>lt;sup>2</sup> We remind you that depending on the country, certain share classes may or may not be registered. Please inform yourself about them before any subscription. Subscriptions to shares of the Fund can only be made on the basis of the current Key Investor Information Document (KIID), the full prospectus of the Fund, accompanied by the latest available audited annual report and the latest semi-annual report, if published thereafter and available from the fund's headquarters, the general distributor (Union Bancaire Privée, UBP SA, Geneva), or from the local representative for their country.

<sup>\*</sup> Current investment team took over the management of the sub-fund